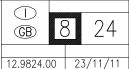
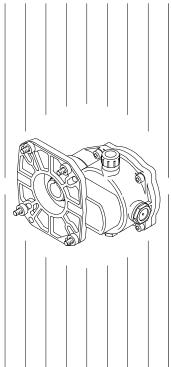


RIDUTTORI PER MOTORI A SCOPPIO GEARBOX FOR PETROL ENGINES

B24 33

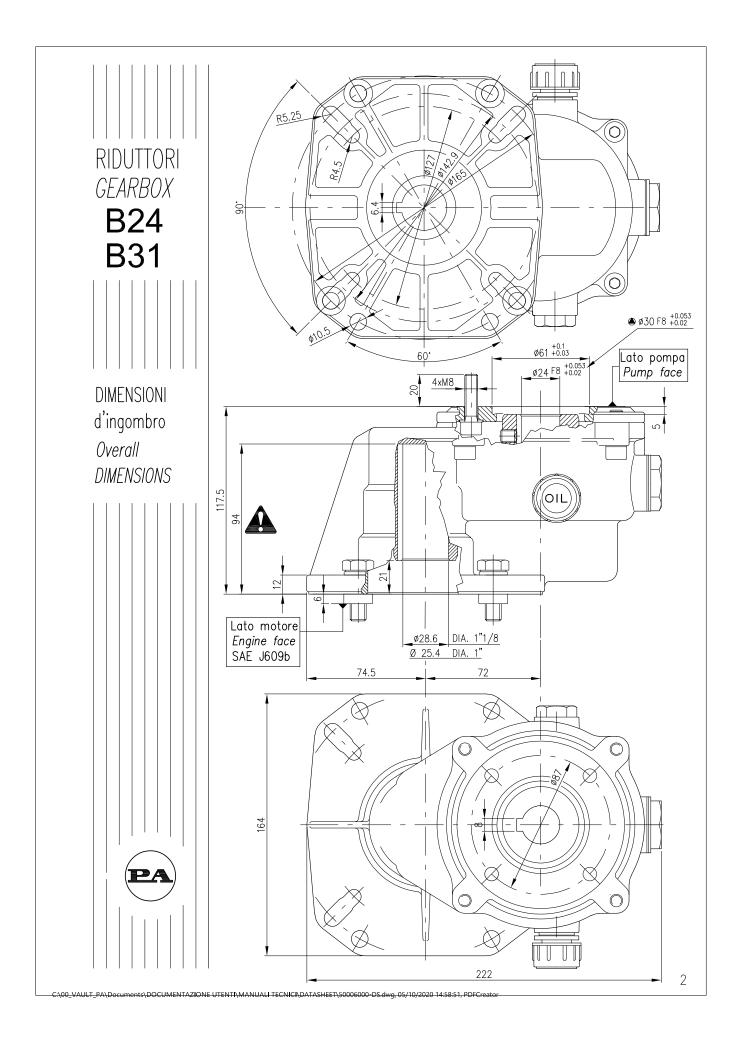


## 



- Di facile montaggio e di buona estetica, questo riduttore permette, in maniera rapida, l'accoppiamento diretto Pompa-Motore a scoppio, dando origine ad un gruppo compatto interamente supportato dal motore.
- Gli ingranaggi a dentatura elicoidale, con lubrificazione indipendente a bagno d'olio, sono costruiti in accaio di alta qualità induriti con trattamento di cementazione, per un funzionamento silenzioso e di lunga durata.
- Flangia attacco motore universale, che permette l'applicazione delle varie marche e modelli di motori a scoppio in commercio.
- Easy to mount and of good design this gearbox allows a quick direct coupling Pump-Engine, making a compact unit fully supported by the engine.
- The gears at helical toothing, with indipendent lubrication in oil bath, are made in premium quality steel hardened with cementation treatment for a noiseless running and extended life.
- Universal flange for engine coupling to different makes and models of engines on the market.

CARATTERISTICHE TECNICHE	B2	24	B31	B31 🌢					
SPECIFICATIONS	50.0060.00	50.0062.00	50.0071.00	50.0071.30					
– DIAMETRO ALBERO MOTORE ENGINE SHAFT DIAMETER	28.6 (1"1/8)	25.4 (1")	28.6 (	1"1/8)					
<ul> <li>POTENZA MOTORE</li> <li>ENGINE HORSEPOWER</li> </ul>	MAX. 24F	HP (17.7Kw)	MAX. 31HP (23.0Kw)						
– MOTORI ENGINES	FLANGIA <i>FLANGE</i>	SAE .	J609b						
<ul> <li>RAPPORTO DI RIDUZIONE GEAR RATIO</li> </ul>	2.176 : 1 (3100/1425 RPM)								
– CAPACITA' OLIO <i>GEARBOX OIL CAPACITY</i>	0.35   (10 oz.)								
– OLIO LUBRIFICAZIONE LUBRICATION OIL	SAE 90								
– PESO <i>WEIGHT</i>	3950 g (139.3 oz.)								
– POMPE <i>PUMPS</i>	ANNOVI & REVERBERI – BERTOLINI – COMET – INTERPUMP – LEUCO (HAWK) – UDOR								



## ASSEMBLY INSTRUCTIONS

ASSEMBLY OF THE GEARBOX ON PUMPS:

- Having the pump shaft on vertical position loosen the four bolts which keep the bearing cover to the pump housing leaving it in its position.
- After having set the O Ring 10.3210.56 in its seating, fix the flange 50.0002.44 with the bolts 16.1958.31 with the pertinent seal washers, setting on the threaded part LOCTITE 242 and fix it with 25 Nm (221 in.lbs.) MAX.
- Make sure that the key is correctly set on the keyway, assemble the toothed crown 50.0003.65 on the pump shaft pushing it on the suitable shoulder and clamp it with the screw 16.2223.00 with a torque of 20 Nm (177 in.lbs.) MAX (use LOCTITE 242).
- Complete the assembly of the body (preassembled gear box with pinion, bearings and oil seal) with the oil level pilot light 15.3734.00 and the discharge plug 60.0028.31 with pertinent gasket.
- Insert the O Ring 10.3211.11 on the flange already fixed to the pump, and proceed to the assembly of the body on that same flange using the bolts 16.1958.26 and pertinent elastic washers with a torque of 25 Nm (221in.lbs) MAX. To use a torque wrench with a hex key insert with a ball head as shown in the picture attached.
- At this stage it is possible to proceed to the filling of the housing with oil (type gear-differential SAE 90) up to the level shown at the center of the pilot light, locking it with the vented plug 15.3726.00. In case the unit gearbox-pump is not immediately coupled to the engine, and should it be transported, it is advised to use temporarily the plug 15.3725.00 and gasket, which are supplied for this utilization.



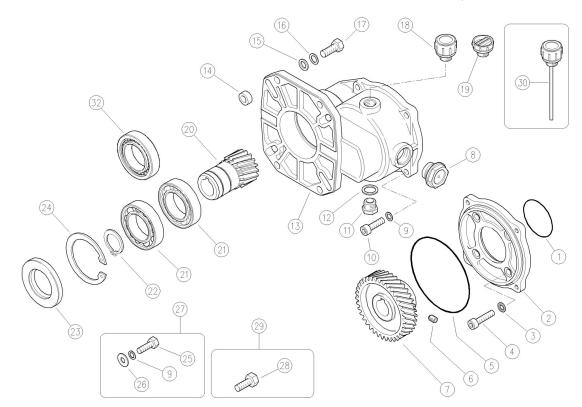


ASSEMBLY THE UNIT GEARBOX-PUMP ON ENGINE:

- Check that the key of the Engine shaft is correcly set on the keyway then apply on the same shaft a good lubricating antiscruff (type LOCTITE 8150) to facilitate the possible disassembly.
- Proceed to the coupling of the gearbox to the engine utilizing for the fixing the bolts and the washers supplied.
   Torque to apply on screws for assembly MAX.
- Forque to apply on screws for assembly MAX.
   Screw 16.2010.00 3/8" torque 40Nm (354in.lbs.);
   Screw16.2009.00 5/16" torque 25Nm (221in.lbs.);
   Screw 16.2035.00 M10 torque 40Nm (354in.lbs.);
   Screw 16.1957.30 M8 torque 25Nm (221in.lbs.).
   If the engine has a short shaft, lock the feather key axially. For instance: screw washer or set screw, etc...

## 50.0060.00 B24 Gear box 18-24 HP r.2,176:1 50.0062.00 B24 Gear box 18-24 HP r.2,176:1

## 50.0071.00 B31 Gear box 24-31 Hp-r.2,176:1 50.0071.30 B31 Gear box 24-31 Hp-r.2,176:1-30mm



Pos.	P/N	Description	Q.ty	K1	<b>K</b> 2K	3K4		Pos.	P/N	Description	Q.ty	K1	<b>K</b> 2K	(3K4	
1	10.3210.56R	O-ring, 2,62x56,82 mm	1				10	17	16.2010.00R	Screw, DIN933 3/8"UNCx1"1/4 z.pl.	4				4
2	50.0002.44R	Gearbox flange, alum.	1				5	18	15.3726.00R	Oil plug 3/8" Bsp+seal	1				5
3	14.4098.00R	Sealing washer, d.8 mm	4				10	19	15.3725.00R	Plug, 3/8" Bsp plast.	1				5
4	16.1958.31R	Screw, DIN912 M8x30 mm z.pl.	4				4	20	50.0006.21R	Pinion, Z.17 d.1" (2)	1				1
5	10.3212.95R	O-ring, 3,0 x 112, mm	1				10	20	50.0007.21R	Pinion, Z.17 d.1"1/8 (28,6mm) complete	1				1
6	16.2223.00R	Set screw, DIN916 M8x10 mm	1				10	21	11.4441.68R	Ball-bearing, 40x68x15 mm (1,2)	2				2
7	50.0003.65R	Ring gear, Z.37 d.24mm (1,2,3)	1				1	21	11.4441.68R	Ball-bearing, 40x68x15 mm (3,4)	1				2
7	50.0072.65R	Ring gear, Z.37 d.30mm (4)	1				1	22	10.1040.00R	Snap ring, E 40	1				5
8	15.3734.00R	See-through oil plug 3/4" Bsp+seal	1				5	23	10.2040.72R	Seal ring, 40x72x7 mm	1				5
9	14.3652.00R	Safet. washer, 8,4x13x0,8 mm	8				10	24	10.1072.00R	Snap ring, I 72	1				5
10	16.1958.26R	Screw, DIN912 M8x25 mm z.pl.	4				4	25	16.2009.00R	Screw, DIN933 5/16"UNFx1" z.pl.	4				4
11	60.0028.31R	Plug,brass 3/8 Bsp,hex.19	1				25	26	14.3572.00R	Washer, 8,4x21x1,5 mm	4				10
12	14.4042.00R	Washer, 16,7x22x1,5 mm alu.	1				25	27	50.0010.24	Lock-Kit, 127mm,5/16"screws+washers	1				1
13	50.0001.44R	Gearbox case, alum.	1				1	28	16.2035.00R	Screw, DIN933 M10x35 mm z.pl. **	4				10
14	50.0008.31R	Spacer ring, 10,3x18x6 mm brass	4				10	29	50.0011.24	Lock-Kit, 165mm, M10 screws **	1				1
15	14.3798.00R	Washer, 10,5x17x2 mm	4				10	30	15.3728.00R	Oil plug +dipstick **	1				3
16	14.3653.00R	Safet. washer, 10,5x16x1 mm	4				10	32	11.4445.68R	Bearing, 40x68x15 mm (3,4)	1				2

\*\* On request

(1) 50.0060.00 (2) 50.0062.00 (3) 50.0071.00 (4) 50.0071.30